

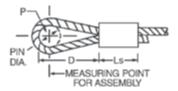
A Subsidiary of WiscoLift, Inc.

CABLE ASSEMBLY MEASURING GUIDE

Please specify the following dimensions when ordering assemblies:

Loop Sleeves

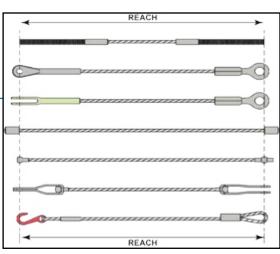
- **P** Pin diameter. This # should be at least 5 times the cable diameter for guaranteed breaking strength.
- **D** Distance from bearing to fitting. This # should be at least 2-1/2 times the Pin diameter.

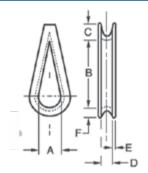


Thimbles

A - Widest diameter inside the thimble.

B, C, D, E, F - See diagram.





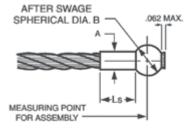
MEASURING POINT FOR

ASSEMBLY

B

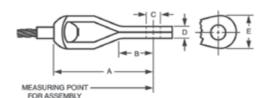
Threaded Plugs

- **B** Threaded plug length after swaging.
- **T** Size of the thread after swaging.
- L Total length after swaging.
- F See diagram.



Ball and Shank

- A Length of shank.
- **B** Spherical Diameter of ball after swaging. Measuring Point for Assembly (see diagram).



Strap Eye

A - Measuring Point for Assembly (see diagram). **B**, **C**, **D**, **E** - See diagram.

Have questions? Please email our Sales Rep at customcable@cableind.com and they will assist you.